E-mail: sales@unique-energy.eu



1. Preface

The purpose of this product specification is to provide technical information for the rechargeable Lithium-ion prismatic battery ULP083448, manufactured and supplied by Unique Energy.

2. Description and Model

2. Description a			
2.1 Description		Rechargeable Lithium-ion prismatic battery	
2.2 Model		ULP083448	
3. Specification			
3.1 Capacity	Nominal	1150mAh	
	Typical	1250mAh	
3.2 Charging Voltage		4.20V	
3.3 Nominal Voltage		3.7V at 0.2C mA	
3.4 Standard Charging Method		Constant current:520mA Constant voltage 4.20V	
3.5 Cut-off Discharge Voltage		3.00V	
3.6 Max.Discharge Current		2300mA	
3.7 Max.Charge Current		1150mA	
3.8 Cycle Life		>500 cycles at 0.5C mA discharge	
3.9 Ambient Ter	mperature		
for Standard Charge		0°C∼ 45°C	
for Discharge		-20°C∼ 60°C	
3.10 Storage			
for within the temperature		-20°C∼ 60°C	
for within the humidity		≤75%	
3.11 Energy Der	nsity		
Wh/L		~300	
Wh/Kg		~120	
3.12 Weight of Bare Cell		~37g	
3.13 Charge State Internal Impedance		<60m Ω	

4. Appearance

Appearance shall be free from any remarkable scratch, flaws, rust, discoloration or electrolyte leakage(visible or by smell)

5. Standard Test condition

5.1 Environment Conditions

Unless otherwise specified, all test stated in this Product Specification are conducted within the temperature $15\sim25^{\circ}C$ and the humidity $45\sim85\%$ RH.

5.2 Test Equipment

(1) Impedance meter

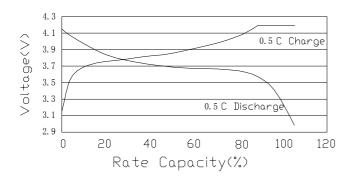
The impedance meter with AC 1kHz should be used

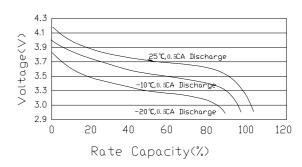
6. Test Procedure and Its Standard

Item	Measureing Procedure	Standard
6.1 Appearance	Visual	No Defect and Leak
6.2 Dimension	Caliper	As item 8
6.3 Weight	Scale	As item 3.12
6.4 Maximum Charge Current	CCCV(Constant Current Constant Voltage)	1150mA
6.5 Full charge	CCCV	CC-0.2CmA CV- 4.2V
		End-Current 12mA
6.6 Open Circuit Voltage	Within 1hr after full charge, measure Open circuit voltage	>4.15V
6.7 Internal Impedance	Measure the battery with 1kHz AC	<60m Ω
6.8 Discharge Capacity	Within 1hr after full charge, discharge until final discharge, at 0.2C mA and measure the capacity	>1150mAh
6.9 Maximum Discharge Current	Until final discharge voltage	2300 mA
6.10 Charge/Discharge Cycle Life	Charge:CCCV,CC- 0.5CmA,CV- 4.2V End-Current 12mA	Discharge capacity
	Discharge:0.5CmA to 3.00V,This charge/discharge shall be repeated 500 times	should be >70% of item 6.8
6.11 Leakage Proof	After full charging, the battery shall	No leakage should be
	be stored at 40 ± 2 °C and humidity	observed by visual
	80±5%for 21 days	inspection
6.12 Temperature Characteristics	1)After full charge at $20\pm5^{\circ}C$, stand at	
	-20 ± 2 °C for 18h,then discharge	Discharge capacity
	at 0.2C mA and measure the capacity	should be>60% of item
	2)After full charge at $20\pm5^{\circ}C$, stand at	6.8 and no abnormality
	55 ± 2 °C for 2hrs ,then discharge	on its appearance and
	at 1C mA and measure the capacity	stucture
6.13 Charge Retension	After full charging, stand at 20±5°C	Discharge capacity
	for 28 days, measure the discharge	should be>85% of item
	capacity according to item 7.8	6.8

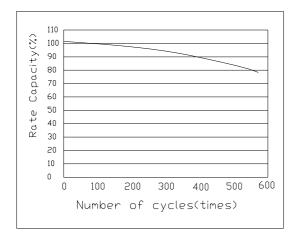
7.1 Charge/Discharge Characteristics Charge:CC/CV 4.2V, 520mA(0.5C), End- current 12mA Discharge:520mA(0.5C) Cut-off at 3.00V Temperature:25°℃

7.3 Temperature Characteristics Charge: CC/CV 4.2V 0.5CA,End-Current
12mA Discharge:0.5CA,Cut-off at 3.00V





7.2 Charge/Discharge Cycle Life Charge:CC/CV 4.2V, 0.5CA, End-Current 12mA Discharge:0.5CA,Cut-off at 3.00V Temperature:25°C



8. Dimension(Bare cell) mm

